

Chiral Phosphoric Acid-Catalyzed Enantioselective and Diastereoselective Spiroketalizations

Zhankui Sun, Grace A. Winschel, Alina Borovika, and Pavel Nagorny*

Chemistry Department, University of Michigan, Ann Arbor, Michigan 48109, United States

Supporting Information

ABSTRACT: Catalytic enantioselective and diastereoselective spiroketalizations with BINOL-derived chiral phosphoric acids are reported. The chiral catalyst can override the inherent preference for the formation of thermodynamic spiroketals, and highly selective formation of nonthermodynamic spiroketals could be achieved under the reaction conditions.

he spiroketal moiety is an important structural motif that is observed in a variety of natural products and, in certain cases, may be imperative for small-molecule interactions with a biological target.¹ Although spiroketalizations are now considered routine, most of the modern approaches rely on ad hoc solutions that are governed by the unique structural features of natural product being synthesized.² In some instances, the spiroketal stereochemistry is established under thermodynamic control utilizing equilibrating conditions during the cyclization. Often, this is sufficient for achieving the desired natural product architecture, as the majority of the natural spiroketals are thermodynamic. However, a stereoselective synthesis of this functionality becomes significantly more challenging in cases where the conformational and stereoelectronic factors prevent the formation of the desired configuration under equilibrating conditions or when the spiroketal moiety is the only source of stereoisomerism in the natural product (Figure 1).³ While having flexibility in the syntheses of stereodefined spiroketals would be beneficial to many areas of organic chemistry, including target- $^{1-3}$ and diversity-oriented syntheses,⁴ only a few general methods are available. Typically, these methods rely on substrate-5 or auxiliary-directed stereoinduction to form the spiroketal stereocenter.⁶ Accordingly, a direct chiral-catalystbased approach might significantly simplify the construction of stereodefined spiroketals and would be complementary to the other strategies.

Being interested in expanding the scope of chiral-catalystcontrolled additions to oxocarbenium ions, our group investigated the possibility of utilizing chiral catalysts for the stereoselective synthesis of spiroketals. We surmised that the treatment of **I**–**IV** with chiral Brønsted acids, such as chiral phosphoric acids (CPAs), might be used for enantioselective or diastereoselective spiroketalizations (Figure 1).^{7,8} CPAs have previously been employed to catalyze the formation of chiral N,N-,^{9a-c,e} N,O-,^{9d} N,S-,^{9h} and simple O,O-acetals.^{9f,g} This study, along with the contemporaneous report by the List group,¹⁷ represent the first examples of successful chiral-

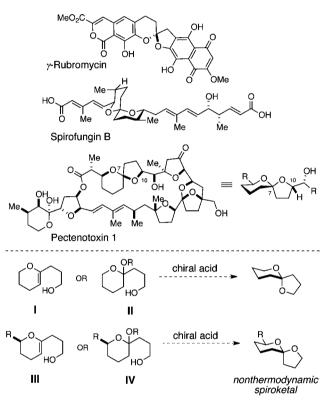


Figure 1. Natural products containing synthetically challenging spiroketals.

catalyst-controlled enantioselective and diastereoselective spiroketalizations reported to date.

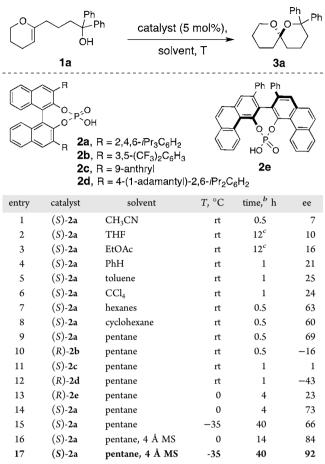
While it is known that substrates similar to I-IV can undergo acid-catalyzed spiroketalizations, it is likely that the conditions required for the cyclization of II and IV would result in substantial epimerization of the resultant spiroketals. In contrast, studies by Deslongchamps and co-workers indicate that kinetic spiroketalization of cyclic enol ethers such as I and III might be accomplished by weak acids without epimerization.¹⁰ Therefore, we decided to investigate the possibility of CPA-catalyzed enantioselective and diastereoselective spiroketalizations of cyclic enol ethers similar to I and III.

First, the spiroketalization of enol ether 1a was investigated (Table 1).¹¹ Both chiral and achiral phosphoric acids were effective catalysts in promoting the spiroketalization of 1a to 3a.

Received: March 20, 2012 Published: April 30, 2012

 Table 1. Optimization of the Conditions for the

 Enantioselective Spiroketalization^a



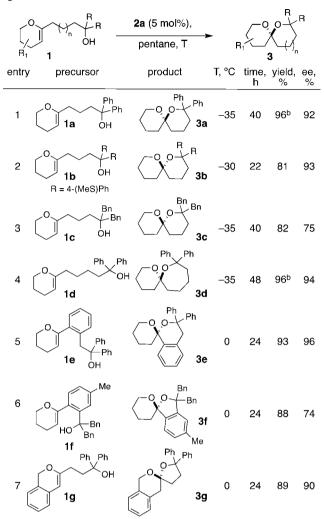
^aPhosphoric acids were washed with 6 M HCl after purification by column chromatography. Unless specified otherwise, the reactions were performed on a 0.1 mmol scale (0.02 M solution). ^bTime required for the reactions to reach completion. ^cIncomplete conversion.

Initially, this compound was treated with (S)-TRIP catalyst 2a (5 mol %) in different solvents (entries 1–9). While the reactions in relatively polar solvents (entries 1–5) resulted in low levels of stereocontrol, spiroketalizations conducted in hydrocarbon solvents (entries 7–9) proceeded with higher enantioselectivities and shorter reaction times.

On the basis of these studies, pentane was selected as the solvent of choice, and the optimization of the catalyst was conducted next (entries 10-13). All of the evaluated catalysts 2b-2e catalyzed the formation of enantioenriched 3a. However, the originally selected catalyst 2a provided significantly higher levels of stereocontrol, and it was therefore selected for further studies. Although lowering the reaction temperature did not significantly affect the enantioselectivity of the spirocyclization (entries 14 and 15), the addition of 4 Å molecular sieves (MS) along with lowering the temperature resulted in an improvement of the ee (entries 16 and 17). Although the role of 4 Å MS is yet to be clarified, it is likely that molecular sieves are important for the suppression of racemic pathways proceeding through the formation of anomeric hemiketals.

The scope of the enantioselective spiroketalization was evaluated next (Table 2).^{12,13} Substrates 1b-g were synthesized and subjected to the optimized spiroketalization

Table 2. Substrate Scope of the Enantioselective Spiroketalization^a



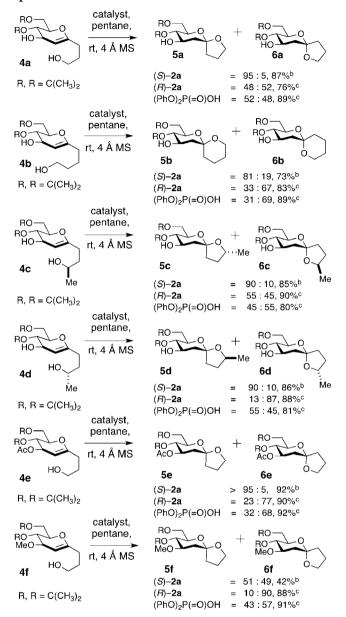
^aReactions were performed on a 0.1–0.05 mmol scale (0.02 M solution) using (R)-2a as the catalyst. ^b(S)-2a was used as the catalyst.

conditions. While the introduction of *p*-MeS substituents on the aromatic rings (entry 2) and extension of the tether length (entry 4) did not affect the reaction yield and selectivity, the cyclization of **1c** containing less-rigid Bn groups (entry 3) resulted in decreased conversion and ee. Although the preparation of enantioenriched **3e** and **3f** might be complicated by epimerization, the spiroketalization reactions of **1e** and **1f** (entries 5 and 6) proceeded with good to excellent levels of enantioselectivity and significantly shorter reaction times (24 h, 0 °C). The backbone of the cyclic enol ether may tolerate substituents, as exemplified by **1g** (entry 7), which gave spiroketal **3g** in good yield (89%) and enantioselectivity (90% ee).

While we have demonstrated that **2a** was able to catalyze highly stereoselective spiroketalizations of achiral precursors, in theory, the chirality of the substrate may completely override the course of cyclization dictated by the catalyst. Consequently, the possibility of utilizing **2a** for diastereoselective spiroketalizations was investigated next (Scheme 1).

D-Glycal derivatives $4\mathbf{a}-\mathbf{f}$ were synthesized¹¹ and treated with (S)-2a and (R)-2a as well as with (PhO)₂PO₂H to provide spiroketals 5 and 6. The treatment of 4a with (S)-2a (5 mol %)

Scheme 1. Substrate Scope of the Diastereoselective Spiroketalization^{*a*}



^{*a*}The reactions with (S)-**2a** or (R)-**2a** (5 mol %) were performed for 14 h, and those with $(PhO)_2PO_2H$ (10 mol %) were performed for 2 h. Longer exposure to $(PhO)_2PO_2H$ (10 mol %) resulted in complete equilibration to the thermodynamic spiroketal. ^{*b*}Yield of non-thermodynamic spiroketal **5**. ^{*c*}Combined yield of **5** and **6**.

resulted in a highly diastereoselective cyclization, leading to nonthermodynamic spiroketal **5a** (95:5 dr).¹² Remarkably, exposure of **4a** to (R)-**2a** or $(PhO)_2PO_2H$ provided a ~1:1 mixture of nonthermodynamic and thermodynamic spiroketals **5a** and **6a**. Longer exposure of **4a** to $(PhO)_2PO_2H$ (4 h) resulted in complete isomerization of **5a** into **6a**. Treatment of glucal derivative **4b** (the homologue of **4a**) with chiral (*S*)-**2a** also resulted in selective formation of the nonthermodynamic [6,6] spiroketal **5b** (dr = 81:19). Similarly, treatment of **4b** with (R)-**2a** or $(PhO)_2PO_2H$ (10 mol %) provided a ~1:2 mixture of the nonthermodynamic and thermodynamic spiroketals. These reactions did not appear to be sensitive to the substitution of the tethered alcohol. Thus, diastereomeric Communication

glycals 4c and 4d were cyclized with (S)-2a to provide nonthermodynamic spiroacetals 5c and 5d in good yields and selectivities (dr = 90:10). While substrates 4a-d had a free C3 hydroxyl group that may participate in hydrogen bonding with the catalyst, the presence of the free hydroxyl was not essential. Accordingly, the acetylated derivative of 4a, compound 4e, was effectively cyclized to form the nonthermodynamic spiroketal 5e with excellent selectivity (dr > 95:5).¹⁴ However, spiroketalization of the methylated derivative 4f with (S)-2a was nonselective, resulting in a $\sim 1:1$ mixture of the nonthermodynamic and thermodynamic spiroketals. At the same time, exposure of 4f to (R)-2a resulted in the predominant formation of thermodynamic spiroketal 6f (dr = 10:90), while treatment with $(PhO)_2PO_2H$ provided a ~1:1.3 mixture of isomers. Although it is not clear why the (S)-2acatalyzed cyclization of 4f proceeds with the lower stereoselectivity than the corresponding reactions of 4a and 4e, the drop in dr cannot be attributed to the higher susceptibility of 5f to epimerization. Thus, (PhO)₂PO₂H-catalyzed epimerization of 5f to 6f is \sim 6 times slower than the isomerization of 5a to thermodynamic spiroketal **6a**.¹⁵

The absolute configuration of chiral spiroketal **3b** and the relative configuration of the nonthermodynamic spiroketal **5a** were confirmed by X-ray crystallography (Figure 2). In both

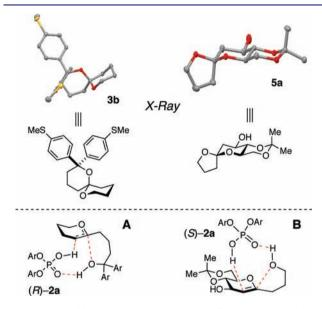


Figure 2. Plausible transition-state assemblies for the enantioselective and diastereoselective CPA-catalyzed spiroketalizations.

cases, the stereochemistry of the spiroketal stereocenter could be correlated with the stereochemistry of catalyst 2a [e.g., (*R*)-2a promotes the reaction from the *Re* face of 1b while (*S*)-2aprovides the *Si* face addition product 5a). Although spiroketalizations of cyclic enol ethers are proposed to proceed through the intermediacy of oxocarbenium ions, we believe that a mechanism involving concerted protonation and C–O bond formation is very likely to occur in nonpolar solvents such as pentane.¹⁶ Correspondingly, we propose that CPAs act as bifunctional catalysts that promote the reaction through the intermediacy of transition states similar to **A** and **B** (Figure 2).

In summary, this communication has described chiralcatalyst-controlled enantioselective and diastereoselective spiroketalizations leading to nonthermodynamic spiroketals. BINOL-derived chiral phosphoric acids can serve as effective catalysts for highly selective cyclizations of various achiral and chiral cyclic enol ethers. Our method allows control of the facial selectivity of addition to D-glucal derivatives 4a-e, and further studies of this transformation and similar processes are currently underway.¹⁷

ASSOCIATED CONTENT

S Supporting Information

Experimental procedures, ¹H and ¹³C NMR spectra, and X-ray data for **3b** and **5a** (CIF). This material is available free of charge via the Internet at http://pubs.acs.org.

AUTHOR INFORMATION

Corresponding Author nagorny@umich.edu

Notes

The authors declare no competing financial interest.

ACKNOWLEDGMENTS

P.N. acknowledges the University of Michigan and Robert A. Gregg for financial support. We thank Prof. Adam Matzger, Dr. Saikat Roy, Dr. Jeff Kampf, and Kira Landenberger for their help with the X-ray crystallographic analysis of **3b** and **5a**. We acknowledge funding from NSF Grant CHE-0840456 for X-ray instrumentation.

REFERENCES

 (1) (a) Perron, F.; Albizati, K. F. Chem. Rev. 1989, 89, 1616.
 (b) Mitsuhashi, S.; Shima, H.; Kawamura, T.; Kikuchi, K.; Oikawa, M.; Ichihara, A.; Oikawa, H. Bioorg. Med. Chem. Lett. 1999, 9, 2007.
 (c) Uckun, F. M.; Mao, C.; Vassilev, A. O.; Huang, H.; Jan, S.-T. Bioorg. Med. Chem. Lett. 2000, 10, 541.
 (d) Huang, H.; Mao, C.; Jan, S.-T.; Uckun, F. M. Tetrahedron Lett. 2000, 41, 1699.

(2) (a) Boivin, T. L. B. *Tetrahedron* **1987**, *43*, 3309. (b) Mead, K. T.; Brewer, B. N. *Curr. Org. Chem.* **2003**, *7*, 227. (c) Raju, B. R.; Saikia, A. K. *Molecules* **2008**, *13*, 1942. (d) Sperry, J.; Liu, Y.-C.; Brimble, M. A. *Org. Biomol. Chem.* **2010**, *8*, 29.

(3) (a) Aho, J. E.; Pihko, P. M.; Rissa, T. K. *Chem. Rev.* 2005, 105, 4406. (b) Favre, S.; Vogel, P.; Gerber-Lemaire, S. *Molecules* 2008, 13, 2570. (c) Sous, M. E.; Ganame, D.; Zanatta, S.; Rizzacasa, M. A. *ARKIVOC* 2006, No. vii, 105.

(4) (a) Haag, R.; Leach, A. G.; Ley, S. V.; Nettekoven, M.; Schnaubelt, J. *Synth. Commun.* **2001**, *31*, 2965. (b) Kulkarni, B. A.; Roth, G. P.; Lobkovsky, E.; Porco, J. A., Jr. *J. Comb. Chem.* **2002**, *4*, 56. (c) Barun, O.; Sommer, S.; Waldmann, H. *Angew. Chem., Int. Ed.* **2004**, *43*, 3195.

(5) For representative approaches to kinetic spiroketals, see: (a) Pihko, P. M.; Aho, J. E. Org. Lett. 2004, 6, 3849. (b) Takaoka, L. R.; Buckmelter, A. J.; LaCruz, T. E.; Rychnovsky, S. D. J. Am. Chem. Soc. 2005, 127, 528. (c) LaCruz, T. E.; Rychnovsky, S. D. Org. Lett. 2005, 7, 1873. (d) Potuzak, J. S.; Moilanen, S. B.; Tan, D. S. J. Am. Chem. Soc. 2005, 127, 13796. (e) Moilanen, S. B.; Potuzak, J. S.; Tan, D. S. J. Am. Chem. Soc. 2006, 128, 1792. (f) Vellucci, D.; Rychnovsky, S. D. Org. Lett. 2007, 9, 711. (g) Castagnolo, D.; Breuer, I.; Pihko, P. M. J. Org. Chem. 2007, 72, 10081. (h) Liu, G.; Wurst, J. M.; Tan, D. S. Org. Lett. 2009, 11, 3670.

(6) For representative auxiliary-based approaches to chiral spiroketals, see: (a) Iwata, C.; Hattori, K.; Uchida, S.; Imanishi, T. *Tetrahedron Lett.* 1984, 25, 2995. (b) Iwata, C.; Fujita, M.; Hattori, K.; Uchida, S.; Imanishi, T. *Tetrahedron Lett.* 1985, 26, 2221. (c) Uchiyama, M.; Oka, M.; Harai, S.; Ohta, A. *Tetrahedron Lett.* 2001, 42, 1931. (d) Wu, K.-L.; Wilkinson, S.; Reich, N. O.; Pettus, T. R. R. Org. Lett. 2007, 9, 5537.

(7) (a) Akiyama, T.; Itoh, J.; Yokota, K.; Fuchibe, K. Angew. Chem., Int. Ed. 2004, 43, 1566. (b) Uraguchi, D.; Terada, M. J. Am. Chem. Soc. 2004, 126, 5356. (8) For examples of thiourea-catalyzed additions to oxocarbenium ions, see: (a) Kotke, M.; Schreiner, P. R. *Tetrahedron* 2006, 62, 434.
(b) Kotke, M.; Schreiner, P. R. *Synthesis* 2007, 779. (c) Reisman, S. E.; Doyle, A. G.; Jacobsen, E. N. J. Am. Chem. Soc. 2008, 130, 7198.

(9) (a) Rowland, G. B.; Zhang, H.; Rowland, E. B.; Chennamadhavuni, S.; Wang, Y.; Antilla, J. C. J. Am. Chem. Soc. 2005, 127, 15696. (b) Liang, Y.; Rowland, E. B.; Rowland, G. B.; Perman, J. A.; Antilla, J. C. Chem. Commun. 2007, 4477. (c) Cheng, X.; Vellalath, S.; Goddard, R.; List, B. J. Am. Chem. Soc. 2008, 130, 15786. (d) Li, G.; Fronczek, F. R.; Antilla, J. C. J. Am. Chem. Soc. 2008, 130, 12216. (e) Rueping, M.; Antonchick, A. P.; Sugiono, E.; Grenader, K. Angew. Chem., Int. Ed. 2009, 48, 908. (f) Coric, I.; Vellalath, S.; List, B. J. Am. Chem. Soc. 2010, 132, 8536. (g) Coric, I.; Muller, S.; List, B. J. Am. Chem. Soc. 2010, 132, 17370. (h) Ingle, G. K.; Mormino, M. G.; Wojtas, L.; Antilla, J. C. Org. Lett. 2011, 13, 4822.

(10) (a) Pothier, N.; Goldstein, S.; Deslongchamps, P. Helv. Chim. Acta 1992, 75, 604. For a review of cycloisomerization reactions, see:
(b) Trost, B. M.; Krische, M. J. Synlett 1998, 1.

(11) The synthetic procedures for the preparation of 1a-g and 4a-f are provided in the Supporting Information.

(12) Substrates 3a-g and 5a-f may undergo isomerization during purification by column chromatography. However, the addition of triethylamine (1-2% v/v) to the eluent almost completely suppressed the epimerization.

(13) A significant background spiroketalization rate complicated the preparation and purification of **1h** and precluded unambiguous evaluation of this and related substrates.

(14) Cyclization of a triisopropylsilyl-containing derivative proceeded at significantly lower rate and gave only trace quantities of the spiroketal product.

(15) The exposure of pure 5a to $(PhO)_2PO_2H$ (10 mol %) in pentane for 2 h provided a 5a:6a ratio of ~1.6:1. The reaction of pure 5f under the identical conditions resulted in a 5f:6f ratio of ~10:1.

(16) For the examples of the "preassociation" mechanism, in which the nucleophiles are proposed to stabilize the development of oxocarbenium ions in the transition state, see: (a) Young, P. R.; Jencks, W. P. J. Am. Chem. Soc. **1977**, *99*, 8238. (b) Wurst, J. M.; Liu, G.; Tan, D. S. J. Am. Chem. Soc. **2011**, *133*, 7916.

(17) A related report focused on asymmetric spiroketalization catalyzed by confined Brønsted acids was disclosed during the preparation of this manuscript. See: Coric, I.; List, B. Nature 2012, 483, 315.